Introduction and Overview

The El Paso Museum of History is excited to share resources that tell El Paso's history through the African American lens. *Still We Rise* includes profiles, artifacts, and an historical timeline. Throughout El Paso's history and culture, from the 18th century to today, the collection reflects the diverse roots of American culture as well as both individual and common experiences, shared across civic, artistic, geographical, professional and religious identity. Other aspects of identity are addressed in terms of personal spaces and a sense of place. Fundamentally, the exhibit and its resources advocate that Community Identity is Cultural Identity.

The *Still We Rise* curriculum guide was created in collaboration with a teacher professional development workshop designed for K-12 educators. It provides educators with tools and teaching strategies for student learning. Educators are provided with corresponding lessons and activities (K-2), (3-5), (6-8), and (9-12), which include vocabulary, age appropriate discussion questions, and literacy/writing activities aligned to the TEKS.

Studying history can empower people to better understand themselves, their communities, and the world. Our resources allow students and educators to:

- engage with diverse narratives of El Paso history;
- compare local narratives to national ones;
- define the characteristics of "the way and conduct of life in a community"; and
- explore, question, and create to become change agents in their own communities.

"Art engages in a conversation with history, while acting as a visual expression of contemporary thoughts and ideas." The Still We Rise exhibit resources will explore the links between history and art while celebrating the contribution of African-Americans to the El Paso community

"Community identity is a cultural identity"

Description of Curriculum

The curriculum contains 3 packets per grade level. Packets are meant to be

presented in sequence. This will maximize and scaffold student learning,

understanding, and engagement. Lesson Length is an estimate. It will be dependent

upon teacher's schedule block, lesson selection, and student engagement with

activities presented. Each packet utilizes the Museum Resources as identified.

PACKET 1

Focus: Overview Framework

Student Objectives: Combine sensing and thinking with emphasis on facts,

definitions, and skills (ie: observe, recall, list, categorize, name)

Assessment: Are students able to recall what they have learned?

PACKET 2

Focus: Concept Development

Student Objectives: State a concept and generate examples and non-examples.

Identify characteristics of the concept. Write/State a definition of a concept in terms

of its attributes.

Assessment: Are students able to identify the essential attributes of a concept and

generate examples? Are students able to trace their thinking and form new

relationships between data?

PACKET 3

Focus: Synthesis and Involvement

Student Objectives: Integrate new information to bridge history and create

motivation to become change agents within their own communities.

Assessment: Are students able to reflect and evaluate their learning?

Are students involved in their learning through reinforcement by peers?

Middle School Curriculum

PACKET 1

Focus: Overview Framework

Student Objectives: Combine sensing and thinking with emphasis on facts, definitions, and skills (ie: observe, recall, list, categorize, name)

Grades: 6-8

Assessment: Are students able to recall what they have learned?

Title: Community and Museums

- Museum Etiquette
- Included and Excluded
- A to Z Vocabulary
- Profiles Say Something

PACKET 2

Focus: Concept Development

Student Objectives: State a concept and generate examples and non-examples. Identify characteristics of the concept. Write/State a definition of a concept in terms of its attributes.

Assessment: Are students able to identify the essential attributes of a concept and generate examples? Are students able to trace their thinking and form new relationships between data?

Title: Power Dynamics

- El Paso Timelines
- Power Dynamics and Identity
- Vocabulary Development

PACKET 3

Focus: Synthesis and Involvement

Student Objectives: Integrate new information to bridge history and create motivation to become change agents within their own communities.

Assessment: Are students able to reflect and evaluate their learning? Are students involved in their learning through reinforcement by peers?

Title: El Paso Strong

- Vocabulary Quiz
- "Still I Rise" Poetry Analysis
- Still We Rise Exhibit: Twenty Questions
- Community is an Obligation

Categories of "Still We Rise" Materials Preview

• Live - Work - Play/Public Spaces (6)








Categories of "Still We Rise" Materials Preview (continued 1)

• Profiles of Black El Pasoans (14)










To display correct corresponding profile descriptions, print double-sided, flip on the long side

Categories of "Still We Rise" Materials Preview (continued 2)

• Timeline of History





See The second research to the following the process of the second research to the following the second research to the second research t

\$100. - A combination of the Section 20 to the configuration of the conf


















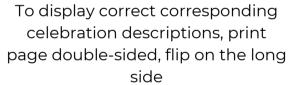




Categories of "Still We Rise" Materials Preview (continued 3)

• Celebration (6)







This page is single-sided and has no corresponding descriptions

Categories of "Still We Rise" Materials Preview (continued 4)

• Color, Culture, Condition

















Still We Rise El Paso's Black Experience

Still We Rise: El Paso's Black Experience reflects on past and present African Americans in El Paso. Like many African American Communities in the United States, much of their history has remained underrepresented. The arrival of El Paso's black community begun with the arrival of the railroad and soon blossomed after that. In a few decades, their presence was known within the South side neighborhoods and grew to encompass its very own Black Wall Street at the intersections of Alameda and Piedras. A thriving community flourished with churches, restaurants, barbershops, beauty salons, and multiple other businesses that catered to a still segregated Texas. With this empowerment and validity, many key figures gained momentum in the Civil Rights Movement which later made El Paso a leader in integration and equal rights in Texas. It was until the Federal-Aid Highway Act that built the current Interstate 10 where a majority of businesses and residencies were demolished. Despite this loss of space, the community continued to thrive through their churches, community centers, outreach groups, and led to many citizens holding big roles within civic and social realms.

This exhibition gathers personal memories, objects, and sense of place from local African American leaders and gives an inside look of resistance and resiliency through the 20th century here in El Paso.

This exhibition is on display at the El Paso Museum of History through March 16, 2024



Free Admission | 510 N Santa Fe, El Paso, Texas 79901 | epmuseumofhistory.org

EL PASO MUSEUM OF HISTORY External Resources Rules of Museum Etiquette VIMEO.COM MOE/6 Golden Video (You-Tube) Grade Level: 6-8 Analysis of an Image Questions Student Products • Profiles GO – "Say Something!" Museum Etiquette – Fill in the Crossword Puzzle worksheet I-Note graphic organizer A to Z graphic organizer Blanks Teacher Resources "Still We Rise" Intro/St. Copies Include/Exclude Vocabulary • I-Note - Teacher Directions **Profiles Vocabulary List** Profiles GO - Example I-Note – Answer Key • T-Chart Museum Resources Profiles

| YouTube Video (2:42 minutes in length) <u>Black high school</u> <u>student suspended for hairstyle in Texas</u> | | | | | |
|--|--|--------------------------|--|---|------------|
| A to Z graphic organizer | Word-Storm graphic | organizer | Power Dynamics Worksheet | Timeline Events – Fill in the | blanks |
| Power Dynamics – Group | Assignment List | TimeLine Events – Answer | Key | Crossword Puzzle – | Answer Key |
| | | Timelines | J | | |

 A to Z graphic organizer "Still I Rise" Poem & **Twenty Questions** Vocabulary Quiz Questions Venn Diagram – Poem to "Still I Rise" Poem by Maya Angelou Exhibit Profiles Timelines ALL